







PRODUCTS

ıscan Ridge	
leathered Plank 4	1
leathered Plank 6	
ry Stack	1
edgestone	1
leather Ledge	1
imestone	
eldstone	
tack Ledge	
ough Ashlar	2
NTERIOR / EXTERIOR / COMMERCIAL	
esign Inspiration	<u> </u>
CCESSORIES	
earthstones	3
'indow Trim	
eystones	
ills	
apstones	
uoins	
tility Accents	
iscellaneous	1
DDITIONAL RESOURCES	
ccessory Colors	
olor Selection Guide	
rofile Index	Z

 Profile Dimensions
 47

 Warranty
 47





WHAT IS "DUTCH" QUALITY?

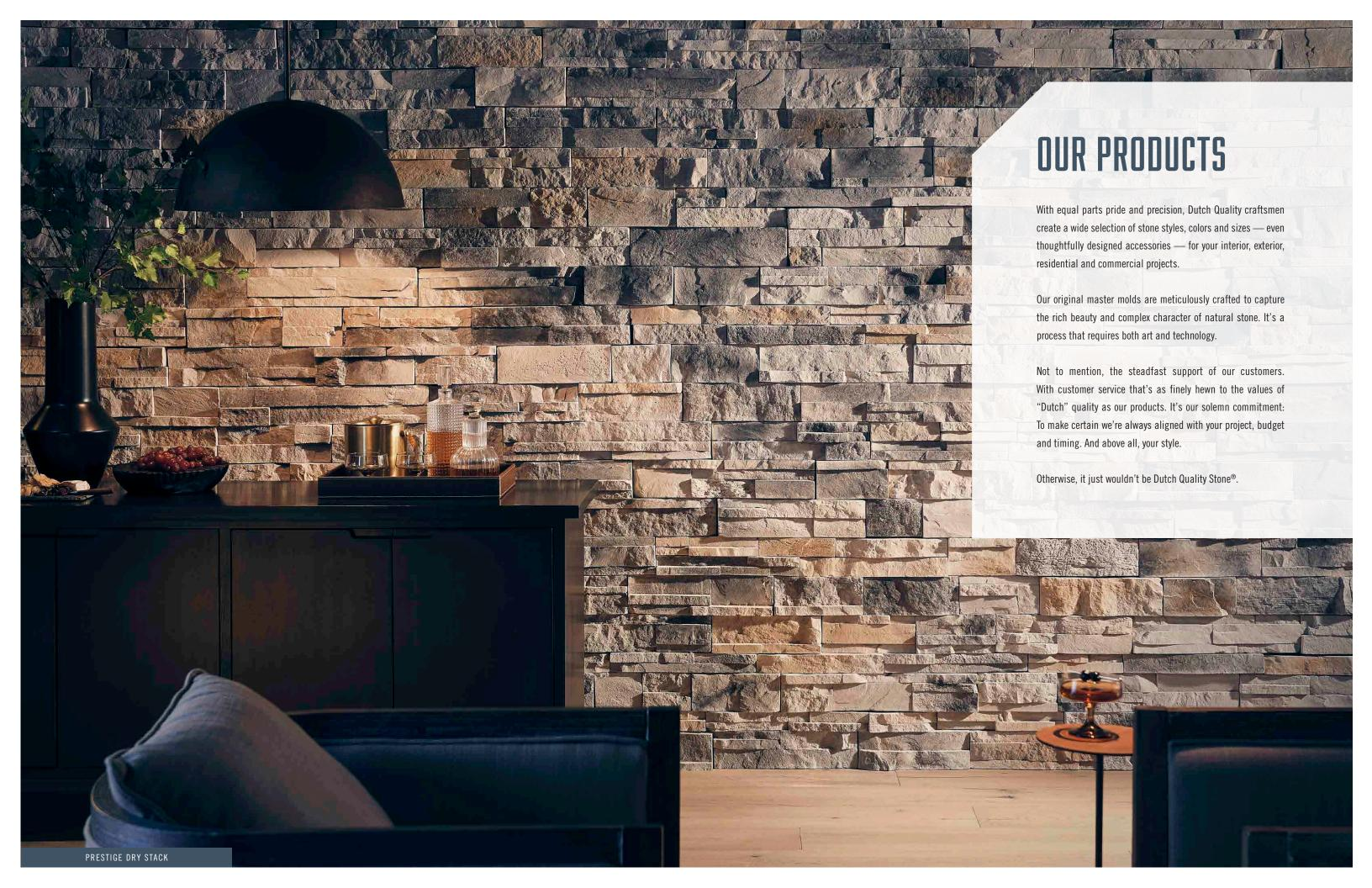
It is craft shaped by a code. A way jobs are done. And a devotion to doing them. With patience and persistence. Reverence and honor. Amish values and a pioneer's spirit.

A belief in hard work, tempered skills and straightforward solutions. Good boots, frank talk and calloused hands.

A belief in beauty and quality and value. In perfect, balanced measures.

A belief shared by every mason and yardhand. Every soul who builds with us and backs us up. Forging a common bond that isn't all that common anymore.

Dutch Quality is our name, but it is so, so much more. It is a pledge. It is our word. And it is set in stone.








"For more than two decades, Dutch Quality has built a reputation for producing a fine quality product. Their consistency in style, coloring and packaging makes them pleasing to both the eye of the customer and the hand of the mason."

> - Shawn Wittmer Rock Solid Cut Stone & Supply





































































































COLUMBUS BLEND



ELKWOOD



REAT LAKES



KENTHOKY DIENE




OHIO TAN



ENNSYLVANIA





AUTUMN BLENI



















"Delivering a product to our customers that represents true pride and old-world craftsmanship has become the experience of a lifetime for our family."

> - Aarin Downs Vest & Dave Downs Stone Connections, LLC









AUTUMN BLEND

FALLBROOK





SAGEWOOD

SIFNN






STEINHAUS

TORINO











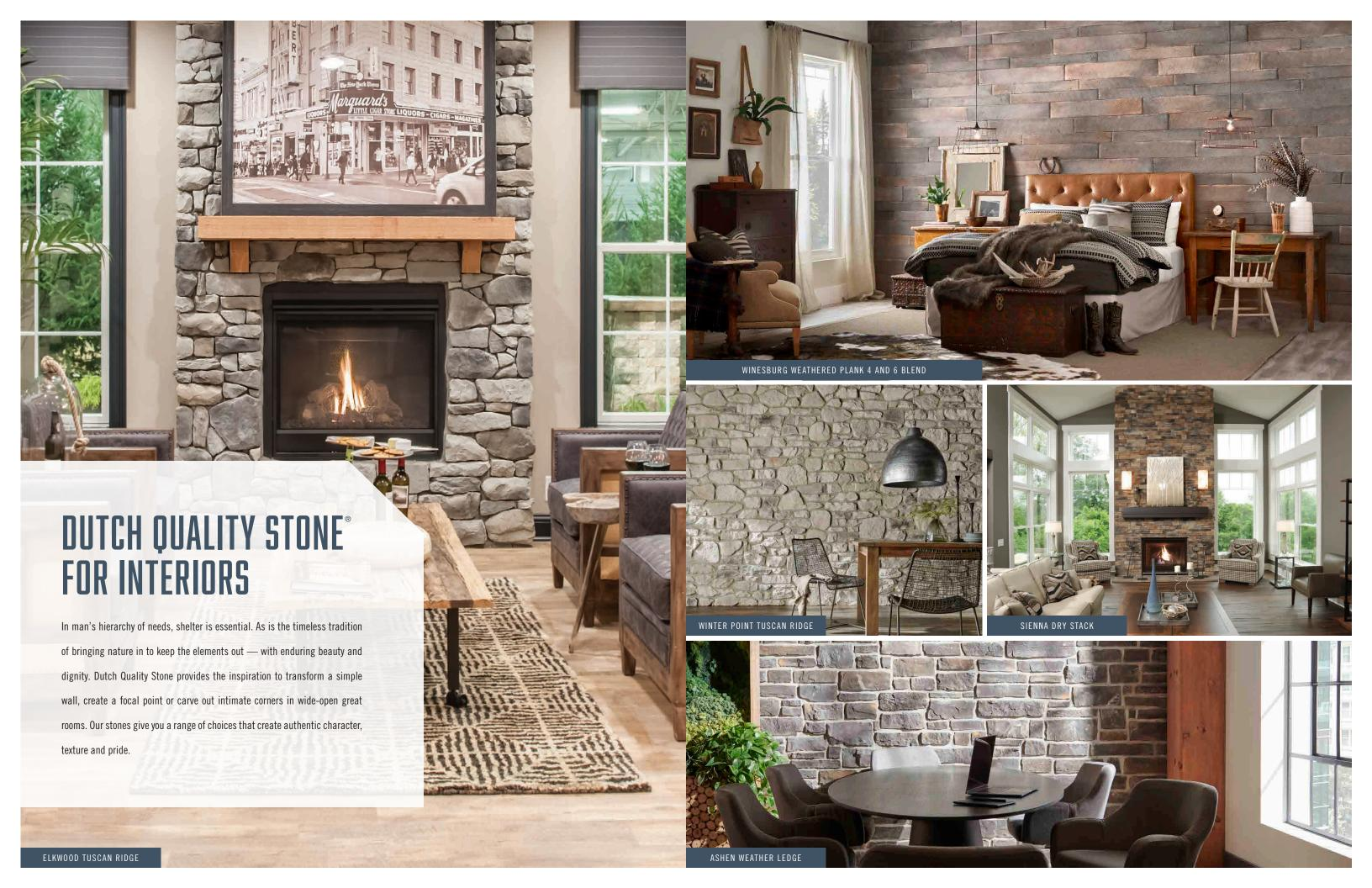




EVERY DAY, WE ARE INSPIRED BY THOSE WE SEEK TO INSPIRE.

It's a circle of skill and honor and devotion. From Dutch Quality craftsmen to architects and designers to stonemasons and yard hands to business and homeowners, pride goes in, pride goes up and pride goes on.

It's how we strike the perfect balance of beauty, quality and value in every Dutch Quality Stone®.







Our commitment to time-honored craft doesn't end at the home. No way. Dutch Quality Stone offers a wide selection of stone veneer styles to add beauty, character and eye-catching detail to every commercial application. Without the engineering and budget demands associated with natural stone. How? Our production team carefully mixes old-fashioned craftsmanship and advanced technology, so that high-volume orders are quickly fulfilled to meet our exacting standards. And yours. To keep you on time and on budget — while capturing attention, inviting foot traffic and maximizing property value. Anything else just wouldn't be Dutch Quality.



PENNSYLVANIA AND NATURAL BLEND LEDGESTONE







THE FINISHING TOUCH.

Dutch Quality Stone® accessories are the details that lend a beautiful and enduring finish to every residential or commercial project — not to mention, a clean, rugged transition for windows, doorways and other materials. All Dutch Quality accessories are offered in a variety of textures, shapes and colors to coordinate with your stone. See page 41 to match your stone color with a complementary accessory color.


ACCESSORIES

HEARTHSTONES

SIZING: 19" (L) X 20" (W)

Hearthstones have the appearance of chiseled edges and weathered top surfaces for the perfect finishing touch.





WINDOW TRIM

Available in **Brown**, **Grey**, **Fogg**, **Tan** and **Taupe**. Shown in **Tan**.



FLAT WINDOW TRIM

22¾" (L) x 6½" (W) x 1½" (D)





8" (L) x 6" (W)



ROW LOCKS

5" (L) x 4" (W) 7" (L) x 5" (W)



KEYSTONES

Available in **Brown**, **Grey**, **Fogg**, **Tan** and **Taupe**. Shown in **Tan**.

CHISELED EDGE KEYSTONES

Large Keystone — 7", 12" (W) x 11" (H) x 1½" (D) Small Keystone — 6", 9" (W) x 8" (H) x 1½" (D)



SILLS

Available in **Brown**, **Grey**, **Fogg**, **Tan** and **Taupe**. Shown in **Tan**

WATER TABLE SILL

23½" (L) x 3" (H) x 2½" (D)




CURVED SILL

35½" (L) x 4" (H) x 1½" (D)











CAPSTONES



WALL CAPS

12" (W) x 23½" (L) x 2" (D)

14" (W) x 23½" (L) x 2" (D)

16" (W) x 23½" (L) x 2" (D)

Available in **Brown**, **Grey**, **Fogg**, **Tan** and **Taupe**. Shown in **Tan**.







PIER CAPS

22" (W) x 22" (L) x 3" (D) 30" (W) x 30" (L) x 3" (D)

Available in Brown, Grey, Fogg, Tan and Taupe. Shown in Tan.



10" (W) x 24" (L) x 2½" (D)


12" (W) x 24" (L) x 21/4" (D)

14" (W) x 24" (L) x 21/4" (D)

16" (W) x 24" (L) x 2¼" (D)

18" (W) x 24" (L) x 21/4" (D)

Available in **Brown**, **Fogg**, **Tan**, **Grey*** and **Taupe**. Shown in **Taupe**. *Grey not available for 10" or 18" flat wall caps.







CHISELED CAPS

22" (W) x 22" (L) x 3" (D)

24" (W) x 24" (L) x 3" (D)

31" (W) x 31" (L) x 3" (D)

Available in **Brown**, **Fogg**, **Tan** and **Taupe**. Shown in **Brown**.

QUOINS

Available in Brown, Grey, Fogg, Tan and Taupe. Shown in Tan.



OUDIN FLAT 23½" (W) x 8" (H)



OUDIN CORNER 12" (W) x 8" (H) x 8"(D)



OUDIN FLAT 11½" (W) x 8" (H)

UTILITY ACCENTS

Available in **Brown**, **Grey**, **Fogg**, **Tan** and **Taupe**. Shown in **Tan**.



WATER HYDRANT BLOCK

6½" (W) x 8" (H) 15/16" Diameter Opening



RECEPTACLE BLOCK

6½" (W) x 8" (H) 2½" (W) x 4" (H) Opening



LIGHT BLOCK

8" (W) x 11" (H) 4" Diameter Opening



MISCELLANEOUS

Available in Brown, Grey, Fogg, Tan and Taupe. Shown in Tan.



90° JUMPER CORNERS

11" (W) x 10" (H) x 4" Return



JUMPER FLATS

11" (W) x 11" (H)



135° CORNER

8" (L) x 4 1/2" (H) x 5" Return Available in Limestone Profile only.

ACCESSORY COLORS




BROWN







TAN





Accessories

Taupe, Brown

Grey, Fogg

Taupe, Fogg

Tan, Taupe, Brown

Tan

Grey

ACCESSORY COLOR SELECTION GUIDE

LIMESTONE Autumn Blend Charcoal Columbus Blend Elkwood **Great Lakes** Kentucky Blend Ohio Tan Pennsylvania

WEATHER LEDGE

Ashen

Elkwood

Prestige

Quail Grey

Sagewood

Sienna

Torino

Winter Point

Fallbrook

Sagewood

Steinhaus

Sienna

Torino

Tan

Natural Blend

Pennsylvania

Hearthstone Accessories Brown Brown Grey Grey Tan. Mist Tan Grey, Fogg, Taupe Grey, Fogg, Taupe Tan, Mist Tan Grey, Fogg Grey, Fogg Tan, Mist Tan Taupe, Brown Taupe, Brown

Accessories Brown, Fogg Tan Grey

Tan, Mist Taupe, Brown Grey, Fogg Grey Taupe, Fogg Tan, Taupe, Brown, Mist Tan. Mist Tan, Taupe, Mist Grey

Hearthstone

Brown, Fogg

Grey, Fogg, Taupe

Grey, Fogg, Taupe Taupe, Brown Grey, Fogg Taupe, Fogg Tan, Taupe, Brown Tan Tan, Taupe Grey

Accessories

Brown

Grey, Tan

Taupe, Fogg

Grey, Fogg

Tan, Taupe

Accessories

Accessories

Grey, Fogg

Tan

Grey

Tan

Grey

Grey, Fogg, Taupe

Tan, Taupe, Brown

Tan, Taupe, Brown

STACK LEDGE Hearthstone Autumn Blend Brown Grey, Tan, Mist Taupe, Fogg Tan, Taupe, Brown, Mist Grey, Fogg Tan, Taupe, Mist

TUSCAN RIDGE Elkwood Natural Blend Sienna Winter Point

ROUGH ASHLAR

Greystone

Trailhead

Winter Point

Hearthstone Grey, Fogg, Taupe Tan, Mist Tan, Taupe, Brown, Mist Grey

Hearthstone Grey, Fogg Mist. Grev

LEDGESTONE Natural Blend Pennsylvania Prestige Quail Grey Sagewood Sienna

FIELDSTONE

Pennsylvania

Kentucky

Sienna

Torino

Taupe, Brown Grey, Fogg Grey Taupe, Fogg Tan, Taupe, Brown, Mist

Hearthstone

Tan, Mist

Hearthstone Grey Taupe, Brown Taupe, Brown Tan, Mist

Accessories Grey Taupe, Brown Taupe, Brown Tan

DRY STACK Hearthstone Arizona Tan. Mist Ashen Pennsylvania Prestige Sienna Winter Point

Brown, Fogg Taupe, Brown Grey, Fogg Tan, Taupe, Brown, Mist Grey

Accessories Tan Brown, Fogg Taupe, Brown Grey, Fogg Tan, Taupe, Brown Grey

WEATHERED PLANK 4 Industrial Grey Winesburg

Hearthstone Tan, Grey, Mist Taupe, Grey

Tan. Grev Taupe, Grey

Accessories

WEATHERED PLANK 6 Industrial Grey Winesburg

Hearthstone Tan, Grey, Mist Taupe, Grey

Accessories Tan, Grey Taupe, Grey



MORTAR TINT Available in: Brown, Taupe and Tan

PROFILE INDEX



TUSCAN RIDGE Elkwood pg. 8-9



TUSCAN RIDGE Natural Blend pg. 8-9



TUSCAN RIDGE Sienna pg. 8-9



TUSCAN RIDGE

Winter Point

pg. 8-9

WEATHERED PLANK 4 Industrial Grey pg. 10



WEATHERED PLANK 4 Winesburg



WEATHERED PLANK 6 Industrial Grey



WEATHERED PLANK 6 DRY STACK Arizona pg. 12-13 Winesburg pg. 11





DRY STACK Ashen pg. 12-13



DRY STACK Pennsylvania pg. 12-13



DRY STACK Prestige pg. 12-13



DRY STACK Sienna pg. 12-13



DRY STACK Winter Point pg. 12-13



LEDGESTONE Natural Blend pg. 14-15



LEDGESTONE Pennsylvania pg. 14-15



LEDGESTONE Prestige pg. 14-15



LEDGESTONE Quail Grey pg. 14-15



LEDGESTONE Sagewood pg. 14-15



LEDGESTONE pg. 14-15



WEATHER LEDGE pg. 16-17



WEATHER LEDGE Elkwood pg. 16-17



WEATHER LEDGE Natural Blend pg. 16-17



WEATHER LEDGE Pennsylvania pg. 16-17



WEATHER LEDGE Prestige pg. 16-17



WEATHER LEDGE Quail Grey pg. 16-17



WEATHER LEDGE Sagewood pg. 16-17



WEATHER LEDGE Sienna pg. 16-17



WEATHER LEDGE pg. 16-17



WEATHER LEDGE Torino pg. 16-17




WEATHER LEDGE Winter Point pg. 16-17



LIMESTONE Autumn Blend pg. 18-19



LIMESTONE Charcoal pg. 18-19



LIMESTONE Columbus Blend pg. 18-19



Elkwood pg. 18-19



LIMESTONE Great Lakes pg. 18-19



LIMESTONE Kentucky Blend pg. 18-19



LIMESTONE Ohio Tan pg. 18-19



LIMESTONE Pennsylvania pg. 18-19



FIELDSTONE Kentucky pg. 20-21



FIELDSTONE Pennsylvania pg. 20-21





FIELDSTONE pg. 20-21



STACK LEDGE Autumn Blend pg. 22-23



STACK LEDGE Fallbrook pg. 22-23



STACK LEDGE Sagewood pg. 22-23



STACK LEDGE Sienna pg. 22-23



STACK LEDGE Steinhaus pg. 22-23



STACK LEDGE Torino pg. 22-23



ROUGH ASHLAR Greystone



ROUGH ASHLAR Trailhead pg. 24-25



ROUGH ASHLAR Winter Point pg. 24-25



PROFILE DIMENSIONS									
	HEIGHT	LENGTH	THICKNESS	CORNER RETURNS	CORNER HEIGHT	PAGES			
WOOD PLANK									
WEATHERED PLANK 4	4"	36"	1"	N/A	N/A	10			
WEATHERED PLANK 6	6"	36"	1"	N/A	N/A	11			
STONE									
DRY STACK	2" & 4"	5"-24"	1"	3"-5" short 7"-12 ½" long	2"-4"	12,13			
FIELDSTONE	5"-22"	5"-22"	1"-2 ½"	3"-5" short 5"-13" long	5"-22"	20,21			
LEDGESTONE	1 ½"-6 ½"	7 ½"-23"	1"-2 ½"	3"-5" short 7"-12 ½" long	1 ½"-6 ½"	14,15			
LIMESTONE	2 ½"-7 ½"	4"-22"	1"-2 ½"	3"-5" short 4"-13" long	2 ½"-7 ½"	18,19			
ROUGH ASHLAR	3 ½"-12 ½"	6"-23"	4/5"-2 1/4"	3"-5" short 8"-12 ½" long	3 ½"-12 ½"	24,25			
STACK LEDGE	1 ½"-6 ½"	7 ½"-21"	1"-2 ½"	3"-5" short 7"-13" long	1 ½"-6 ½"	22,23			
TUSCAN RIDGE	1 ½"-6 ½"	4 ½"-14"	1"-2 ½"	3"-5" short 7"-13" long	1 ½"-6 ½"	8,9			
WEATHER LEDGE	1 ½"-7 ½"	4"-23"	1"-2 ½"	3"-5" short 7"-13" long	1 ½"-7 ½"	16,17			

WARRANTY

Dutch Quality Stone® Inc., warrants, subject to the terms and conditions of the full written warranty, that its manufactured concrete products shall be free from defect in materials, manufacturing, and workmanship for a period of 50 years from the date of purchase. The manufacturer will not be liable for any cracked or damaged product due to mishandling, building settlement, improper installation, discoloration due to airborne contaminants, or acts of God beyond the control of the manufacturer. This warranty is limited to the original purchaser and may not be transferred. (Complete manufacturer's warranty is available on our website: dutchqualitystone.com)

Additional Notes

Just as natural stone will vary in color, Dutch Quality Stone will reflect some degree of variation in color.

Actual stone color may vary from brochure. It may also vary from existing structures.

Veneer stone is not intended for and will not hold up to foot traffic.

Like any other cement product, under certain weather temperatures and conditions, stone may have signs of efflorescence.

Just as natural stone shows signs of scuffing, occasionally Dutch Quality Stone will have light scuffing.

With proper handling, there should not be heavy scuffing.

Dutch Quality Stone is not responsible for discoloration due to run-off from adjacent building materials.

For answers to any questions not covered in this brochure, please contact us: 1-877-359-7866
For detailed installation instructions, specifications, technical information, and product evaluations, visit us online at dutchqualitystone.com.



Dutch Quality Stone meets or exceeds all ICC acceptance criteria. See ICC-ES Evaluation Report No. 1942 at www.icc-es.org.



Because Dutch Quality Stone® replicates natural stone, variations should be expected. Even though colors in this brochure are as close to the actual stone as possible, photographic and printing techniques — and actual viewing conditions — can alter perception of color. We recommend obtaining a sample of Dutch Quality Stone before placing an order.

If you would like more information on prices, availability of stone, the name of your local distributor, or answers to any questions not covered in this brochure, please contact us. We are happy to assist you with your stone building plans. Detailed installation instructions, specifications, technical information, and test data are available on our website at: dutchqualitystone.com

DISTRIBUTED BY:

093022

Dutch Quality Stone, 18012 Dover Road, Mt. Eaton, Ohio 44659 PH: 330.359.7866 FAX: 330.359.5990 877.359.7866

dutchqualitystone.com



SIDING & ACCESSORIES TRIM & MOULDINGS ROOFING STONE WINDOWS OUTDOOR I MING